The Annual Quality Assurance Report (AQAR) of the IQAC (2016-17)

Part	– A
------	-----

I. Details of the Institution

1.1 Name of the Institution	Dayalbagh Educational Institute			
1.2 Address Line 1	DAYALBAGH			
Address Line 2				
City/Town	AGRA			
State	U.P.			
Pin Code	282005			
Institution e-mail address	deidirector@gmail.com			
Contact Nos.	0562 - 2801545			
Name of the Head of the Institution	Prof. Prem Kumar Kalra			
Tel. No. with STD Code:	0562 - 2801545			
Mobile:	9458553555			
Name of the IQAC Co-ordinator:	Dr. Ratan Saini			

Mobile:

9319102047

IQAC e-mail address:

iqac@dei.ac.in

1.3 NAAC Track ID (For ex. MHCOGN 18879) UPUNGN10121

1.4 Website address:

www.dei.ac.in

Web-link of the AQAR:

http://www.dei.ac.in/dei/files/IQAC/AQAR_2016_17.pdf

For ex. http://www.ladykeanecollege.edu.in/AQAR201213.doc

1.5 Accreditation Details

Sl. No.	Cycle	Grade	CGPA	Year of Accreditation	Validity Period
1	1 st Cycle	B++	(83.9%)	2006	5 years
2	2 nd Cycle	А	3.14	2013	5 years
3	3 rd Cycle				
4	4 th Cycle				

1.6 Date of Establishment of IQAC :

DD/MM/YYYY

01/01/1995

1.7 AQAR for the year (for example 2010-11)

2016 - 17

1.8 Details of the previous year's AQAR submitted to NAAC after the latest Assessment and Accreditation by NAAC (*(for example AQAR 2010-11submitted to NAAC on 12-10-2011)*

i.	AQAR	2006-07 : 10-9-2007
ii.	AQAR	2007-08 : 15-9-2008
iii.	AQAR	2008-09 : 20-9-2009
iv.	AQAR	2009-10 : 25-9-2010
٧.	AQAR	2010-11 : 27-9-2011
vi.	AQAR	2011-12 : 28-9-2012
vii.	AQAR	2012-13: 13-10-2014
viii.	AQAR	2013-14: 26-11-2015
ix.	AQAR	2014-15: 27-12-2016
х.	AQAR	2015-16 30-08-2017

1.9 Institutional Status

1

University	State Central Deemed 🖌 Private					
Affiliated College	Yes No					
Constituent College	Yes No					
Autonomous college of UGC	Yes No					
Regulatory Agency approved Insti	tution Yes 🖌 No					
(eg. AICTE, BCI, MCI, PCI, NCI)						
Type of Institution Co-educatio	n 🖌 Men 🗌 Women 🗌					
Urban	Rural Tribal					
Financial Status Grant-in-a	aid \Box UGC 2(f) \Box UGC 12B \Box					
Grant-in-aid	I + Self Financing Totally Self-financing					
1.10 Type of Faculty/Programme						
Arts Science Commerce Law PEI (Phys Edu)						
TEI (Edu) 🖵 Engineering	Health Science Management					
Others (Specify)	Social Science					

1.12 Special status conferred by Central/ State Government-- UGC/CSIR/DST/DBT/ICMR etc

Autonomy by State/Central Govt. / Univers	ity	
University with Potential for Excellence		UGC-CPE
DST Star Scheme		UGC-CE
UGC-Special Assistance Programme	\checkmark	DST-FIST
UGC-Innovative PG programmes	\checkmark	Any other (<i>Specify</i>)
UGC-COP Programmes		
2. IQAC Composition and Act	<u>ivities</u>	

2.1 No. of Teachers	15	
2.2 No. of Administrative/Technical staff	2	
2.3 No. of students	0	
2.4 No. of Management representatives	2	
2.5 No. of Alumni	2	
2. 6 No. of any other stakeholder and	2	
community representatives		
2.7 No. of Employers/ Industrialists		
2.8 No. of other External Experts		
2.9 Total No. of members	21	
	4	

Revised Guidelines of IQAC and submission of A

2.10 No. of IQAC meetings held

2.11 No. of meetings with various stakeholders: No. 8 Facult	ty 5					
Non-Teaching Staff Students 2 Alumni 1 Others	s					
2.12 Has IQAC received any funding from UGC during the year? Yes	No 🗸					
If yes, mention the amount						
2.13 Seminars and Conferences (only quality related)						
(i) No. of Seminars/Conferences/ Workshops/Symposia organized by the	e IQAC					
Total Nos. 3 International National 1 State	Institution Level 2					
(ii) Themes ISO AWARENESS and INTERNAL AUDIT						
2.14 Significant Activities and contributions made by IQAC						
The ISO 9001:2008 Certificate was awarded after two stage audit b Beaurau Varitas.	The ISO 9001:2008 Certificate was awarded after two stage audit by M/s					
2.15 Plan of Action by IQAC/Outcome						
The plan of action chalked out by the IQAC in the beginning of the year	towards quality					
enhancement and the outcome achieved by the end of the year *						
Plan of Action Achievements						
1. Upgrade to ISO 1. There is improvement in	Quality					
9001:2015 Quality after implementation of I	SO					
Management System 9001.						
* Attach the Academic Calendar of the year as Annexure - 1.						
2.15 Whether the AQAR was placed in statutory body Yes 🖌 No						
Management 🖌 Syndicate 🗌 Any other body						
Provide the details of the action taken						
Approved by the Standing Committee.						

Part – B

Criterion – I

I. Curricular Aspects

Level of the Programme	Number of existing Programmes	Number of programmes added during the year	Number of self-financing programmes	Number of value added / Career Oriented programmes	
PhD	21	-	-	21	
PG	21	6	-	27	
UG	31	2	-	33	
PG Diploma	9	9		09	
Advanced Diploma	-	-	-	-	
Diploma	1	-	-	01	
Certificate	-	-	-	-	
Others M.Phil.	19	-	-	19	
Total	102	08	0	102	
Interdisciplinary					
Innovative					

1.1 Details about Academic Programmes

1.2 (i) Flexibility of the Curriculum: CBCS/Core/Elective option / Open options (ii) Pattern of programmes:

	Pattern	Number of programmes
	Semester	\checkmark
	Trimester	
	Annual	
1.3 Feedback from stakeholders* (On all aspects)	Alumni 🖌 Paren	nts \checkmark Employers \checkmark Students \checkmark
Mode of feedback : Online	✓ Manual ✓	Co-operating schools (for PEI)
*Please provide an analysis of the feed	lback in the Annexure	

1.4 Whether there is any revision/update of regulation or syllabi, if yes, mention their salient aspects.

Yearly review and updates as suggested.

1.5 Any new Department/Centre introduced during the year. If yes, give details.

_

Criterion – II

2. Teaching, Learning and Evaluation

2.1 Total No. of permanent faculty

Total	Asst. Professors	Associate Professors	Professors	Others
209	104	23	82	-

2.2 No. of permanent faculty with Ph.D. 178

2.3 No. of Faculty Positions Recruited (R) and Vacant (V) during the year

	Asst. Professors		Associate Professors rs Professors		Otł	ners	То	tal	
R	V	R	V	R	V	R	V	R	V
25	19	6	2	3	-	8	-	42	21

2.4 No. of Guest and Visiting faculty and Temporary faculty

Guest = 7 Visiting = 1 Temporary = 44

2.5 Faculty participation in conferences and symposia:

No. of Faculty	International level	National level	State level
Attended	35	49	2
Presented papers	68	90	2
Resource Persons	13	37	2

2.6 Innovative processes adopted by the institution in Teaching and Learning:

Use of IT for dissemination of Study Material.

2.7 Total No. of actual teaching days during this academic year



2.8 Examination/ Evaluation Reforms initiated by the Institution (for example: Open Book Examination, Bar Coding, Double Valuation, Photocopy, Online Multiple Choice Questions)

Online Submission

- 2.9 No. of faculty members involved in curriculum restructuring/revision/syllabus development as member of Board of Study/Faculty/Curriculum Development workshop
- 2.10 Average percentage of attendance of students

84	

2.11 Course/Programme wise distribution of pass percentage : (attached Result as Annexure - 2)

Title of the Programme	Total no. of students		Γ	Division		
Trogramme	appeared	Distinction %	I %	II %	III %	Pass %

2.12 How does IQAC Contribute/Monitor/Evaluate the Teaching & Learning processes :

Class Committees, Feedback forms, Self Assessment Reports

2.13 Initiatives undertaken towards faculty development

Faculty / Staff Development Programmes	Number of faculty benefitted
Refresher courses	17
UGC – Faculty Improvement Programme	01
HRD programmes	-
Orientation programmes	03
Faculty exchange programme	0
Staff training conducted by the university	-
Staff training conducted by other institutions	06
Summer / Winter schools, Workshops, etc.	144
Others	0

2.14 Details of Administrative and Technical staff

Category	Number of Permanent Employees	Number of Vacant Positions	Number of permanent positions filled during the Year	Number of positions filled temporarily
Administrative Staff	95	16	4	4
Technical Staff	128	26	3	15

Criterion – III

3. Research, Consultancy and Extension

3.1 Initiatives of the IQAC in Sensitizing/Promoting Research Climate in the institution

IQAC is working towards creating a positive atmosphere to motivate all faculty members in the field of Consciousness and number of papers have been presented to apply all subjects in the field of consciousness.

3.2 Details regarding major projects

	Completed	Ongoing	Sanctioned	Submitted
Number		20	04	
Outlay in Rs. Lakhs		638.53	130.70	-

3.3 Details regarding minor projects

	Completed	Ongoing	Sanctioned	Submitted
Number	-	03	-	-
Outlay in Rs. Lakhs	-	10	-	-

3.4 Details on research publications

	International	National	Others
Peer Review Journals	169	63	-
Non-Peer Review Journals	15	14	-
e-Journals	17	02	-
Conference proceedings	63	08	-

3.5 Details on Impact factor of publications:

Range 8.3 - 0.1 Average 2.312

h-index 13

Nos. in SCOPUS 37

3.6 Research funds sanctioned and received from various funding agencies, industry and other organisations

Nature of the Project	Duration	Agency	Sanctioned	Received
Major Projects	2/3 Year	DST, DIT, AICTE, UGC	130.70	80.31

Minor Projects	2015-17	UGC	10.0	10.0
Any Other – Startup		UGC	6.0	5.40
	Total		2442.31	188.93

3.7 No. of books published i) With ISBN No. 8 Chapters in Edited Books 28

ii) Without ISBN No.

3

3.8 No. of University Departments receiving funds from

	UG	C-SAP	4	
	[DST	4	
	[DBT	1	
	[DPE	0	
3.9 For colleges	Autonomy INSPIRE	CPE CE		T Star Scheme
3.10 Revenue generate	d through consultancy	5,80,00	0	

International National College Level State University 3.11 No. of conferences Number 0 10 organized by the Institution Sponsoring DST UGC / UGC agencies /MHRD DEI /DEI

3.12 No. of faculty served as experts, chairpersons or resource persons

 3.13 No. of collaborations
 International
 21
 National
 33
 Any other

 3.14 No. of linkages created during this year
 5
 5
 5
 5

3.15 Total budget for research for current year in lakhs :

From Funding agency	664.78	From Management of University/College	-
Total	664.78		

Type of Patent		Number
National	Applied	05

85

	Granted	
International	Applied	
	Granted	
Commercialised	Applied	
	Granted	

55

3.17 No. of research awards/

recognitions received by faculty and research fellows Of the institute in the year

Total	International	National	State	University	Dist	College
60	16	29	2	13	0	0

3.18 No. of faculty from the Institution who are Ph. D. Guides and students registered under them

145
388

3.19 No. of Ph.D. awarded by faculty from the Institution


3.20 No. of Research scholars receiving the Fellowships (Newly enrolled + existing ones)

JRF	38	SRF	97	Project Fellows	-	Any other	20
				·			

3.21 No. of students Participated in NSS events:

University level State level 1802 National level International level 345 3.22 No. of students participated in NCC events: University level State level National level International level 3.23 No. of Awards won in NSS: University level State level National level International level Δ 3.24 No. of Awards won in NCC: University level State level National level International level

3.25 No. of Extension activities organized



3.26 Major Activities during the year in the sphere of extension activities and Institutional Social Responsibility

- NSS Organises multi speciality medical Camps every alternate Sunday in nearby Village.
- NSS Camps are organised every year.
- Spoken English programs
- Socio Economic development services.
- Vocational Training/ Skill Development.
- Celebration of National Days.
- Blood Donation Camp.
- Water Conservation.
- Cleanliness drive.

Criterion – IV

4. Infrastructure and Learning Resources

4.1 Details of increase in infrastructure facilities:

Facilities	Existing	Newly created	Source of Fund	Total
Campus area	86 acre	-	-	86 acre
Class rooms	47850.31	-	-	47850.31
	Sq.ft			Sq.ft
Laboratories	111327.41	-	-	111327.41
	sq. ft			sq. ft
Seminar Halls	4482 sqm	-	-	4482 sqm
No. of important equipments		29	UGC &	
purchased (\geq 1-0 lakh) during the current year.			Others	
Value of the equipment purchased	3389.95	401.2	UGC &	3691.15
during the year (Rs. in Lakhs)			Other	
Others	2412.12	28.7	UGC	2440.82

4.2 Computerization of administration and library

Rs 11.86 lacs received on June 2017 for setting of ETD Lab	
and to digitise thesis for Library	

4.3 Library services:

	Exis	sting	New	ly added]]	otal
	No.	Value	No.	Value	No.	Value
Text Books	176713		6698		183413	39.65 Lakh
Reference Books	10012		613		10625	6.4 Lakh
e-Books						
Journals	153	969030.00			114	1219977.00
e-Journals	5000 Approx.				5000	
(Package)					Approx.	
Digital Database	09					
CD & Video	19	29235.00				
Others (specify) 194						
Rare Books						

4.4 Technology up gradation (overall)

	Total Computers	Computer Labs	Internet	Browsing Centres	Computer Centres	Office	Depart -ments	Other s
Existing	1175	615			72	134	334	25
Added	78	78						
Total	1253	693			72	134	334	25

4.5 Computer, Internet access, training to teachers and students and any other programme for technology upgradation (Networking, e-Governance etc.)

Computer and internet facility provided to new staff and students.Upgradation of existing network facilities.

4.6 Amount spent on maintenance in lakhs :

i) ICT	12.91
ii) Campus Infrastructure and facilities	63.24
iii) Equipments	0.69
iv) Others	151.81
Total :	228.65

5. Student Support and Progression

5.1 Contribution of IQAC in enhancing awareness about Student Support Services

Students are provided career guidance to face interviews and prepare for Competitive examinations through special cells in faculties.

5.2 Efforts made by the institution for tracking the progression

The performance of students is monitored for further improvement of the support services.

5.3 (a) Total Nu	mber o	of stu	idents	UG	PG	Ph. D.	Other	s		
					4301	825	557	139			
(b) No. of st	udents	outs	side the	state	303					
						303					
(c) No. of in	ternati	onal	student	ts	-					
× .	/										
		No	%	<u></u>		No	%				
Ν	<i>M</i> en	2133	-		Women	368					
		2155	5	/		506	5 05				
	Last Year This Year								ar		
	General	SC	ST	OBC	Physically	Total	General	SC	ST	OBC	Physically
					Challenged						Challenged
	0.5.40	-	0.5	1001	-	1000	01.00	0.65	100	1 500	Ũ
	2540	783	95	1281	19*	4699#	# 3160	967	102	1593	38*

*PC students are included in SC/ST, OBC and General Categories. #Includes students in UG-DEP.

Demand ratio 1:11 Dropout % 1

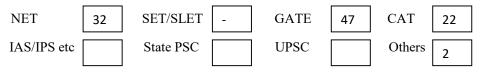
5.4 Details of student support mechanism for coaching for competitive examinations (If any)

The Students are given counselling	ng for preparation of	
competitive examinations.		
No. of students beneficiaries	83	

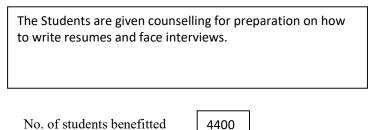
Total

5822#

5.5 No. of students qualified in these examinations



5.6 Details of student counselling and career guidance



5.7 Details of campus placement

	On campus		
Number of Organizations Visited	Number of Students Participated	Number of Students Placed	Number of Students Placed
35	481	242	72

5.8 Details of gender sensitization programmes

All Students are given equal opportunities in every activity and function.

5.9 Students Activities

5.9.1 No. of students participated in Sports, Games and other events

State/ University level	42 National level	06	International level	Nil
No. of students particip	ated in cultural events			
State/ University level	32 National level	16	International level	

5.9.2 No. of medals /awards won by students in Sports, Games and other events

Sports : State/ University level	Nil	National level	Nil	International level	Nil
Cultural: State/ University level	7	National level	3	International level	

5.10 Scholarships and Financial Support

	Number of students	Amount
Financial support from institution	21	34652
Financial support from government	90*	-
Financial support from other sources	2	-
Number of students who received International/ National recognitions	-	-

* Under DBT scheme

5.11 Student organised / initiatives

Fairs	: State/ University level	-	National level	-	International level	-
Exhibition	n: State/ University level	7	National level	-	International level	-
5.12 No	. of social initiatives unde	rtaken by	the students	30		

5.13 Major grievances of students (if any) redressed: Fellowship Issues

Criterion – VI

6. Governance, Leadership and Management

6.1 State the Vision and Mission of the institution

To bring about physical, intellectual, emotional and ethical integration of an individual with a view to evolving a complete man who possesses the basic values of humanism, secularism and democracy and who is capable of giving a fuller response to social and environmental challenges.

6.2 Does the Institution has a management Information System

An ERP developed to provide central facility for Management of Information and automation of admission process and Students registration, submission of marks, processing of data and computation of results.

6.3 Quality improvement strategies adopted by the institution for each of the following:

6.3.1 Curriculum Development

More number of Bachelor of Vocation Courses have been launched with design to enhance job opportunities for the

6.3.2 Teaching and Learning

ICT is extensively being used to provide effective Teaching Learning facility at distant locations.

6.3.3 Examination and Evaluation

Online Registration and processing of Student enrolment programme is modified and is being used.

6.3.4 Research and Development

Extensive research activities are in progress in the fields of Consciousness, Solar power, Virtual Labs, Nano & Quantum Technology.

6.3.5 Library, ICT and physical infrastructure / instrumentation

Additional infrastructure is being planned for sports activity.

6.3.6 Human Resource Management

Faculty members regularly attend the Seminar, Conferences and Academic Staff College courses for up gradation of knowledge.

6.3.7 Faculty and Staff recruitment

New Faculty, Technical and other staff were recruited as sanctioned by UGC, in the present year.

6.3.8 Industry Interaction / Collaboration

The institute has been working with other Institutes like IIT Delhi, IIT Kanpur, University of Maryland (USA), University of Waterloo (Canada), Christian Albrechts Universitat (Germany) etc.

6.3.9 Admission of Students

Students are admitted on the basis of Qualification, written Test, Aptitude and Personal Interview and Group Discussion.

6.4 Welfare schemes for	Teaching	7
0.1 Wentale senemes for	Non teaching	9
	Students	6
6.5 Total corpus fund generated	51 Crore	

6.6 Whether annual financial audit has been done

6.7 Whether Academic and Administrative Audit (AAA) has been done?

Audit Type	External		udit Type External		Inter	rnal
	Yes/No	Agency	Yes/No	Authority		
Academic	no		Yes	AAAC		
Administrative	no		Yes	AAAC*		

Yes

Yes

6.8 Does the University/ Autonomous College declares results within 30 days?

For UG Programmes

✓ No

No

For PG Programmes Yes 🗸 No

6.9 What efforts are made by the University/ Autonomous College for Examination Reforms?

The examination results processing is improved on ERP developed by the Institute.

6.10 What efforts are made by the University to promote autonomy in the affiliated/constituent colleges?

Not Applicable

6.11 Activities and support from the Alumni Association

Alumni Association, AADEIs, supported with Rs 2903671 for conferences and development. Also gives strong support in the ongoing TQM project of IQAC, campus placements and direct placements of students in addition to financial support for various activities and facilities.

6.12 Activities and support from the Parent – Teacher Association

Not applicable

6.13 Development programmes for support staff

Support staff is provided opportunities to enhance the skills by attending refresher courses, conferences and seminars.

6.14 Initiatives taken by the institution to make the campus eco-friendly

The Institute is among few organisations in the country which use electricity from in house solar power generation facilities.

Criterion – VII

7. Innovations and Best Practices

7.1 Innovations introduced during this academic year which have created a positive impact on the functioning of the institution. Give details.

The Institute has been named as first Vocational University of the country as it started the NVEQF modular courses of the Government of India.

- 7.2 Provide the Action Taken Report (ATR) based on the plan of action decided upon at the beginning of the year
 - Started B. Voc programs in Textile, Dairy, Renewable Energy for development of entrepreneurs in collaboration with Industry.
 - The process of TQM in association with Alumni Association is progressing at good pace.

7.3 Give two Best Practices of the institution (please see the format in the NAAC Self-study Manuals)

The Institute has unique feature to provide Value Based education based on: 1. Vocational Courses 2. Core Courses.

*Provide the details in annexure (annexure need to be numbered as i, ii,iii)

7.4 Contribution to environmental awareness / protection

100% Solarisation of the Campus with little carbon foot prints as all automobiles are parked at fixed locations after entry.

7.5 Whether environmental audit was conducted?

 ✓ 	Ν
-----------------------	---

7.6 Any other relevant information the institution wishes to add. (for example SWOT Analysis)

The students are provided with inputs of Value and Quality to develop characteristics of humanism, secularism and democracy, to face the challenges of today's world.

Yes

8. Plans of institution for next year

.

To start new courses on :

- B.Voc Water Sanitation & Waste Management.
- B.Voc. (Agriculture Technology)
- B.Voc Internet of Things.
- Vocational Doctoral programme in Dairy Technology
- Diploma in Elementary Education.
- Bachelor of Fine Arts
- PG Diploma in Urban Planning & Management
- PG Diploma in Human Rights and Social Work
- Will organise IEEE conference on Sigma Six Q and few other conferences.

Name Dr. Ratan Kumar Saini

Name Prof. Prem Kumar Kalra

atan Caur

Signature of the Coordinator, IQAC

Kur Signature of the Chairperson, IQAC

Revised Guidelines of IQAC and submission of AQAR